

Striding Towards the Intelligent World White Paper 2024

Cloud Computing

Thrive with the Cloud: Reshaping Industries with AI

> Building a Fully Connected, Intelligent World

Contents

Trend 1:

01

Al-native Infrastructure for Elastic, Efficient, Diverse Compute

Trend 2:

02

Knowledge-centric Data Foundations Powering Large AI Models

03

Trend 3:

Multimodal, Multi-size Models Meeting Diverse Al Needs

04

Trend 4:

Al Agents, the New Building Blocks of Enterprise Al



01 | Trend 1:

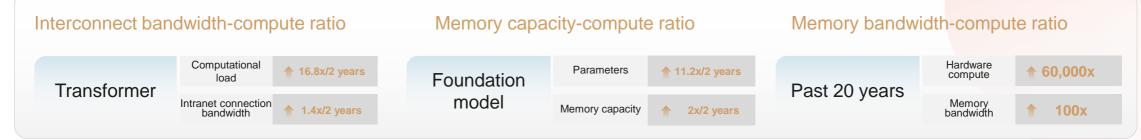
Al-native Infrastructure for Elastic, Efficient, Diverse Compute



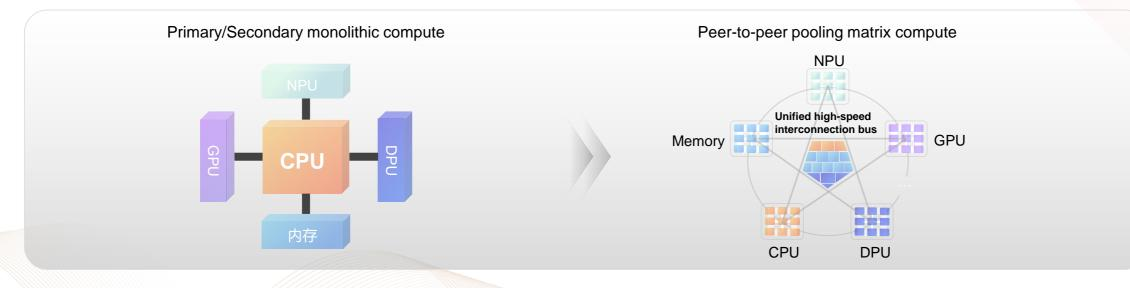


Trend 1: AI-Native Infrastructure for Elastic, Efficient, Diverse Compute

Unbalance in interconnect bandwidth-compute, memory capacity-compute, and memory bandwidth-compute ratios hurts performance, resource utilization, and efficiency. This demands a transformation of the AI infrastructure architecture.

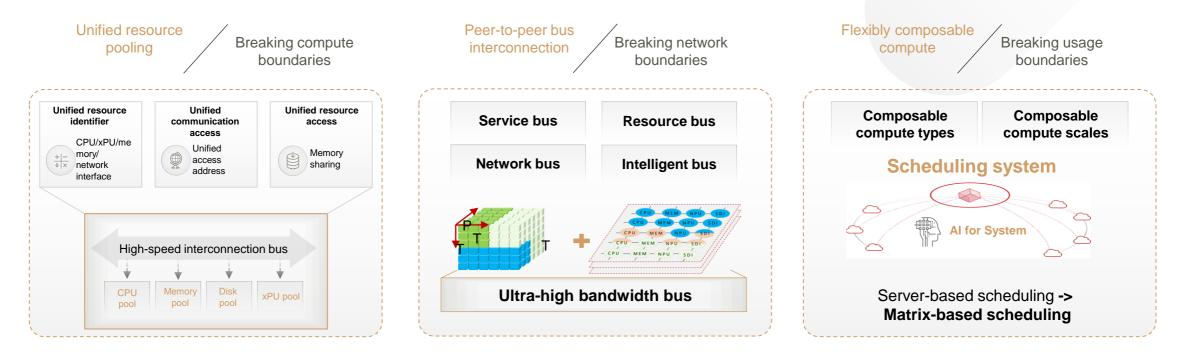


Al compute infrastructure: from monolithic to matrix





Recommended Course of Action: Build a Diverse Peer-to-Peer, Pooled, Composable AI Compute Infrastructure



Unified resource pools:

Break compute, storage, and network boundaries for unified virtualization and pooling of diverse resources such as CPUs, NPUs, GPUs, and memory.

Peer-to-peer bus connections:

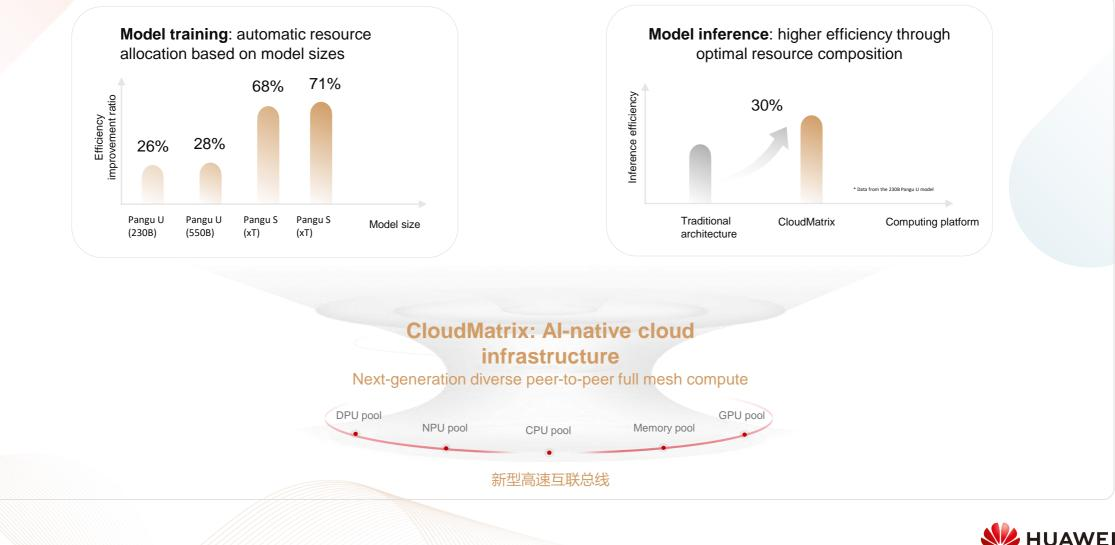
Move away from a traditional Ethernet to an ultrahigh-bandwidth shared Ethernet bus and break down the cluster linearity bottlenecks through the adaptive topology awareness.

Flexible composition of compute:

Resource allocation is optimized to schedule resources for training of multi-billion parameter or even trillion-parameter models. This unleashes more cost-effective compute and improves asset value.



Industry Practice: An Architectural Upgrade of Huawei Cloud Data Centers **Boosts Efficiency in Model Training and Inference**



6

02 | Trend 2:

Knowledge-centric Data Foundations Powering Large AI Models





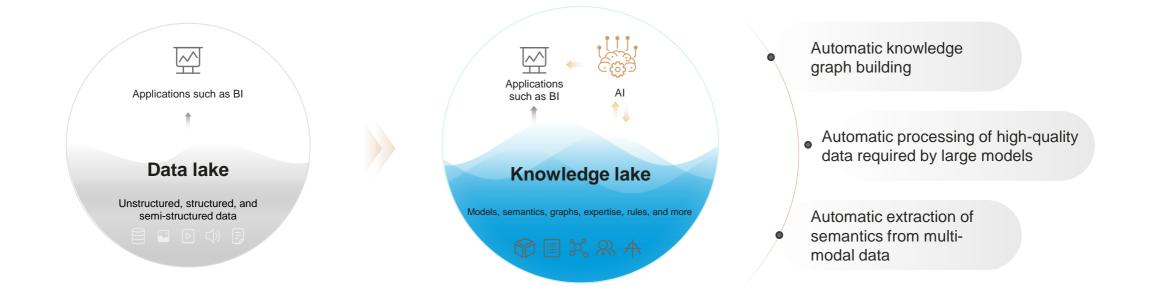
Trend 2: Knowledge-centric Data Foundations Powering Large AI Models

Many companies utilize data warehouses and data lakes for business intelligence. However, these data platforms are not often well-suited for large AI models. To create a knowledgecentric data foundation that can effectively support AI models, companies must clean and extract knowledge from vast amounts of data. The process for building this data foundation includes the following steps:

1. Semantics are extracted from the data in the data lake and associated with business semantics to generate knowledge.

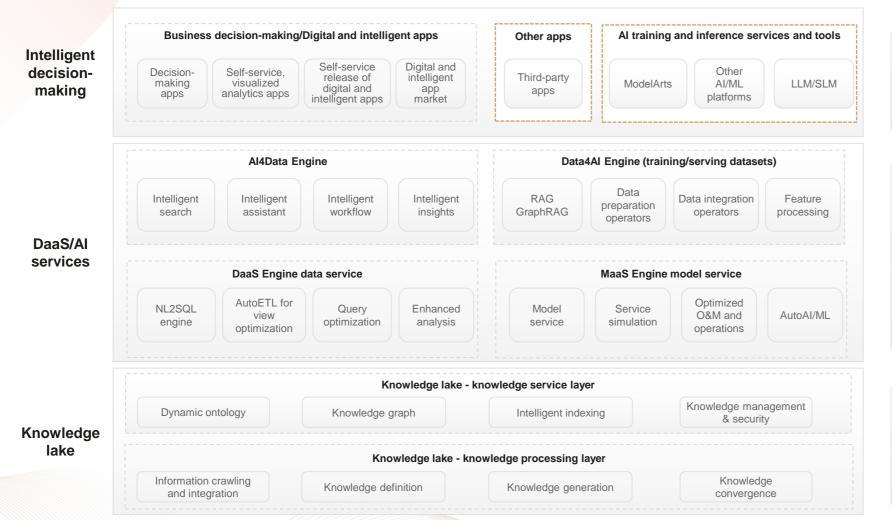
2. Al automatically generates Q&A pairs and image-text pairs, which efficiently provide business knowledge for pre-training and fine-tuning by large models.

3. Al automatically builds knowledge graphs for companies using the data they have obtained. In this way, users in the companies can perform tasks efficiently through natural language dialogs powered by large models.





Recommended Course of Action: Use a Three-Layer Architecture to Power Large Models



Intelligent decisionmaking

- Decision-making apps: 10x more efficient orchestration of intelligent apps
- Digital and intelligent app market: development, release, sharing, and trade of digital and intelligent apps

DaaS/AI services

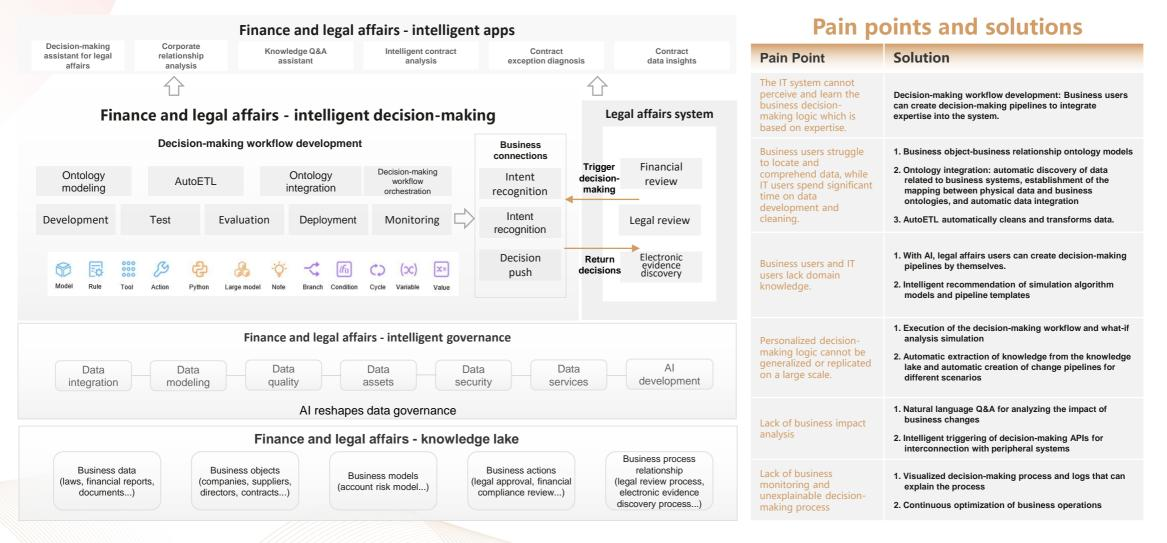
- DaaS Engine: unified intelligent data services, including NL2SQL, AutoETL, query optimization, and data insights, with 10x better performance
- MaaS Engine: unified model service
- Al4Data Engine: Al-powered data governance, analysis, and processing
- Data4Al Engine: efficient preparation of high-quality data for training Al models

Knowledge lake

- Knowledge processing layer: mines data features in real time, represents them as vectors, generates knowledge graphs based on rules and models, and performs self-learning based on feedback, at 10 times the efficiency of manual operations.
- Knowledge service layer: unified knowledge retrieval, knowledge graph, and dynamic ontology knowledge integration



Industry Practice: Building Intelligent Apps for the Financial and Legal Affairs Departments of a Company





03 | Trend 3:

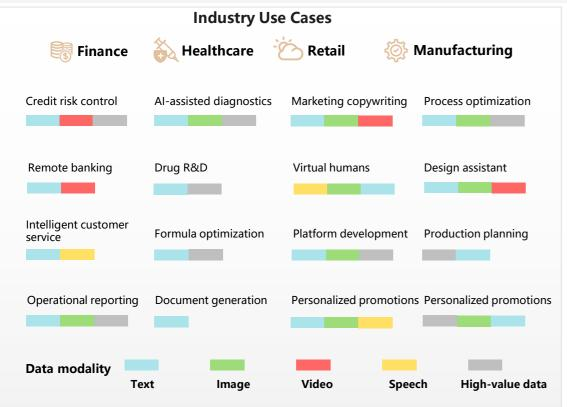
Multimodal, Multi-size Models Meeting Diverse Al Needs





Trend 3: Multimodal, Multi-size Models Meeting Diverse Al Needs

Today, generative AI is spearheading a new wave of intelligent upgrades for enterprises, with many industries integrating AI into their core production systems. AI must handle various data modalities across sectors, including not just text and images, but also highly specialized and valuable data such as time series data and process parameters in the steelmaking industry, multi-source heterogeneous spatial data in the weather services industry, and medical imaging and gene sequencing data in the healthcare industry. Multimodal models can preprocess these diverse data types and represent them in a unified form. By combining multimodal information, these models enhance accuracy and generalization capabilities, enabling them to tackle more complex problems in specific industrial scenarios.



Data quality

- A limited supply of high-quality multimodal datasets: Due to high costs in collecting and labeling multimodal data (e.g., videos), there are much fewer multimodal datasets than text-only ones.
- Al-generated synthetic data addresses the deletion of training data, : , but challenges lie in generating high-quality synthetic data in a controllable manner.

Compute capacity

 Multimodal models are more computeintensive than single-modal ones. Typically, given the same amount of information, text < images < videos in terms of the data size. This means multimodal models need to process larger amounts of data.

Key Challenges

Algorithm capabilities

- Higher algorithm and engineering complexity for multimodal models: representation, alignment, inference, generation, migration, quantization, etc.
- Modal fusion and collaboration: Challenges lie in integrating data of different modalities while maintaining uniqueness and complementarity.

Trustworthiness and security

- Explainability and transparency: Multimodal models are often complex and have even poorer explainability than single-modal models.
- Security and governance: Ensuring the responsible use of multimodal AI is crucial.



Recommended Course of Action: Enhance Multimodal Industry Datasets, and Concentrate on High-Value Use Cases

Key Insights

Multimodality enhances human interaction with AI, enabling more creative and higher-value generative AI applications.

Multimodal AI faces challenges related to data quality and specialization, while enterprises must address the compute gap.

The operationalization of multimodal AI involves a multi-phase process, and the best paths forward are still undetermined.

Suggestions

1. Find enterprise use cases where multimodal AI can create significantly greater value than single-modal AI.

2. Think about how to use creative methods enabled by multimodal AI to drive productivity.

1. Fully understand and evaluate the technical complexity of multimodal models, and properly integrate input and output data of different modalities.

2. Ensure data quality through data engineering and governance, identify and lower risks in data privacy and security.

3. Find reliable and cost-effective compute resources.

1. Start from error-tolerant yet high-value use cases to test-run existing multimodal models, thus validating technical feasibility and value creation.

2. Stay open to different technology paths and be ready to adopt the most suitable technology to address the challenges at hand.



Industry Practice: Automated Inspection of High-Speed Trains with Multimodal AI

What most people don't realize is that everyday, every high-speed train must return to a workshop for safety inspection. In China, over 30,000 cars of high-speed trains need to be inspected daily. In the past, large armies of workers performed this task manually in the early morning, which was both time-consuming and labor-intensive.

The Pangu High-speed Railway Model, pre-trained and fine-tuned on extensive datasets specific to high-speed rail, automates a crucial part of this task. It covers all inspection points and achieves over 90% accuracy in fault and defect detection. Using multimodal convergent diagnosis with 2D images, 3D point clouds, and laser spectrum analyzers, the model can accurately identify various complex fault conditions, such as overload, foreign objects, deformation, missing parts, damage, fractures, oil leakage, and loosened parts, with an accuracy exceeding 98%. Additionally, a high-speed rail defect case generation algorithm generates samples for rare faults, enriching existing datasets. Through continuous learning from these enriched datasets, the model can further push fault detection accuracy to over 99%.

Segment Anything and Detect Anything

Fast model fine-tuning Fault detection accuracy: 90%+

BRI 沙滨仙

WHUAWEI



2D images + 3D point clouds + laser spectrum analyzer, fault detection accuracy: 98%+

Training sample generation algorithm

Samples for rare faults on high-speed rail can be generated by AI and used to train the model continuously, pushing fault detection accuracy to

99%+





Industry Practice: Controllable Generation of Training Data for Autonomous Driving Models with Multimodal AI

The Pangu Automotive Model employs a technique called Spatio Temporal Controllable Generation (STCG), along with scene-specific video generation, 4D BEV video generation, autonomous driving simulation libraries, and comprehensive road network information, to generate realistic driving videos at scale. Flexible control terms can be added to generate driving videos for various road, lighting, and weather conditions. These help accelerate the commercial readiness of autonomous driving technology.

Adding and deleting traffic participants



Integrates perception and decision-making data, supporting model training end-to-end.

Smooth, natural transition between the viewpoints of different traffic participants.



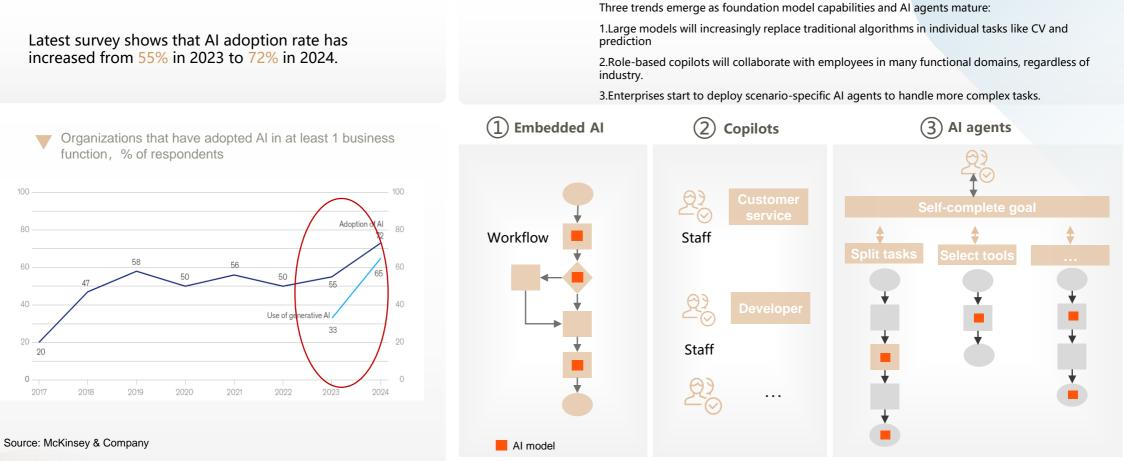
04 Trend 4:

AI Agents, the New Building Blocks of Enterprise AI





Trend 4: AI Agents, the New Building Blocks of Enterprise AI



Replaces traditional algorithms with large AI models for better adaptability

Uses role-based copilot applications or AI-powered tools

Completes human-defined goals autonomously for different scenarios



Recommended Course of Action: Deploy AI Agents Faster with an Agent Development Suite

Key steps when developing and deploying AI agents

- 1, Clarify expectations problems to be solved, efficiency improvement targets, and expected business value.,
- 2, Choose an appropriate development suite for flexible deployment, easy integration with existing systems, and powerful AI capabilities.
- 3, Orchestrate and configure agent applications using the suite's plug-ins, knowledge base, and other functions.,
- 4, Deploy agents gradually from Q&A agents to more complex customer service/meeting agents. Evaluate and update models after each phase.

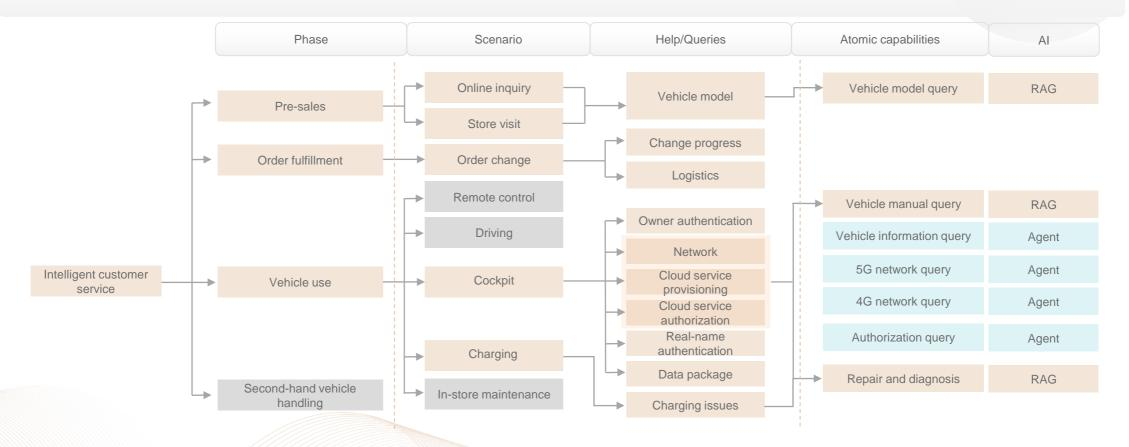
Finance	Manu	facturing	ctric power	Automotive	Healthcare	
1	Plug-in management		Knowledge base management		Prompt engineering	
Workflow orchestration Application release		9	Application debugging		Application development SDKs/APIs	
		Agent development sui	te			
-		Tool Retrieve	Embedding	Compression and refinement	Content selection	
Externa	I model access	Auxiliary inference services (small		vices (small models)		
Insight debugging	Planning engine	Retrieval-augmented generation (RAG)	Prompt engine	Vector database	Code interpreter	
	Мо	del and software capabilit	y layer			
		nfrastructure and service I				
	ation Open-s LLa Externa	Plug-in management Application release Open-source models LLaMa/GLM External model access Insight debugging Planning engine Mc	Plug-in management Known ation Application release Application release Agent development sui Supplication release Agent development sui Dopen-source models Tool LLaMa/GLM Retrieve External model access Retrieval-augmented Insight debugging Planning engine Retrieval-augmented Model and software capabilit Model and software capabilit	Plug-in management Knowledge base management ation Application release Application debugging Agent development suite Agent development suite Embedding Dopen-source models Tool Embedding LLaMa/GLM External model access Auxiliary inference server Insight debugging Planning engine Retrieval-augmented generation (RAG) Prompt engine Model and software capability layer Model and software capability layer	Plug-in management Knowledge base management Production release ation Application release Application debugging Application release Agent development suite Agent development suite Embedding Compression and refinement LLaMa/GLM Tool Retrieve Auxiliary inference services (small models) Insight debugging Planning engine Insight debugging Planning engine Retrieval-augmented generation (RAG) Prompt engine Vector database	



Industry Practice: Intelligent Customer Service for the Automotive Industry

The agent provides search results and answers questions from car owners about the cockpit, configuration, repair, and diagnosis.

- 1) Response to cockpit and vehicle model queries
- 2) Automatic answers to configuration, repair, and diagnosis questions





Thank you.

把数字世界带入每个人、每个家庭、 每个组织,构建万物互联的智能世界。 Bring digital to every person, home and organization for a fully connected, intelligent world.

Copyright©2024 Huawei Technologies Co., Ltd. All Rights Reserved.

The information in this document may contain predictive statements including, without limitation, statements regarding the future financial and operating results, future product portfolio, new technology, etc. There are a number of factors that could cause actual results and developments to differ materially from those expressed or implied in the predictive statements. Therefore, such information is provided for reference purpose only and constitutes neither an offer nor an acceptance. Huawei may change the information at any time without notice.

